



OptimalDuct® matches your style

STANDARD COLOURS

OptimalDuct® is available in Pure white



CW903

PAINTABLE

OptimalDuct® can be painted to blend with any exterior/interior colour palette.

In order to ensure good paint adhesion, we recommend following paint manufacturers' instructions for painting plastics (PVC, ASA, PE, PP).





Invest in a professional installation, designed for both unitary and split units




The OptimalDuct® lineset cover system includes a variety of fittings to meet any challenge. The wide range of fittings offers the professional installer a solution for the most difficult installation configurations for either unitary, heat pump and ductless mini-split equipments.


OptimalDuct® also offers a flush-fitting design. The bottom half is flat and enables improved in-corner fit eliminating unsightly gaps that create an unsightly appearance.





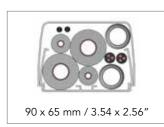
OptimalDuct® comes in 4 different sizes













Depending on installation configurations, ducts' contents may vary.

Exterior lineset installation

without OptimalDuct®



Exterior lineset installation with OptimalDuct®

Creates a professional appearance that protects and helps to maintain equipment efficiency

